exa-PACS · exa-RIS

Feature Summary

System Providers

© 2023 Konica Minolta Healthcare Americas, Inc.



System providers

This feature automatically adds referring physicians into the resource directory as *System Providers*. System providers are usually caused by misspellings of provider names or abbreviated provider names.

Example: Heppner, Jennifer vs Heppner, Jenn

An administrator can convert a system provider into a provider, or use an existing provider account and add that alternate name. After conversion, patients appear properly on the worklist and in Physician Portal.

1. On the navigation ("burger") menu, select **SETUP**.



2. Select Providers & Resources.



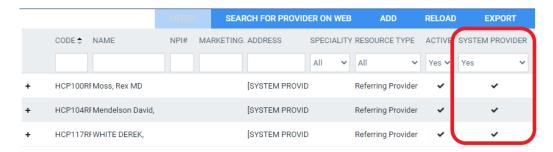
3. Select the RESOURCE tab.



500-000548A 2



4. In the SYSTEM PROVIDER column dropdown list, select YES.

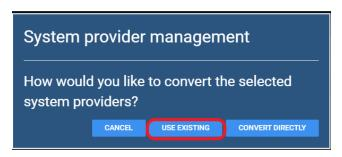


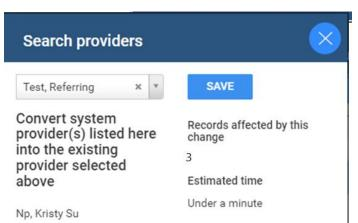
5. Select one or more system providers to convert, and then select CONVERT SELECTED.



6. Select USE EXISTING or CONVERT DIRECTLY.

USE EXISTING: For existing providers. Add the alternate name to a provider currently in your directory and automatically change the provider on existing studies.

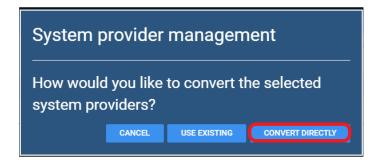




500-000548A 3



CONVERT DIRECTLY: For new providers. Adds the providers to your directory.



500-000548A 4